



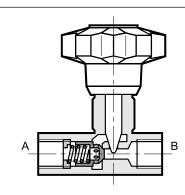
RSN* SINGLE-ACTING THROTTLE FLOW CONTROL VALVE SERIES 30

THREADED PORTS CARTRIDGE TYPE

p max (see table of performances)

Q max (see table of performances)

OPERATING PRINCIPLE



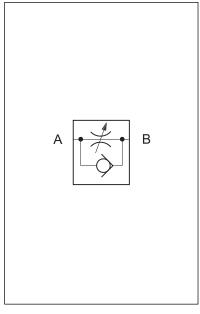
- The RSN* and RSN*-I valves are single-acting throttle flow control valves for in-line mounting, directly in the line or as a cartridge complete with threading for in-block mounting.
- Adjustment is obtained with a conical throttle that operates in a cylindrical seat and allows a good linearity of the adjusted flow.
- They are also used as signle direction flow shut-off valves since they guarantee good sealing when completely closed. They also allow a free return in the opposite direction.
- The valves are always supplied with an adjustment knob that can be locked in any position with a transverse positioned grub screw, as may be required.

PERFORMANCES (obtained with mineral oil with viscosity of 36 cSt at 50°C)

Valve Code	Port dimensions BSP	Nominal flow rate [l/min]	Max. flow with open flow [l/min]	Mass [kg]	Max. operating pressure [bar]
RSN2	1/4"	15	35	0,25	
RSN3	3/8"	30	80	0,5	400
RSN4	1/2"	50	150	0,75	400
RSN5	3/4"	80	200	1,6	
RSN6	1"	150	300	3,05	
RSN7	1 1⁄4"	200	400	3,75	320
RSN8	1 ½"	220	500	5,75	
RSN2-I	_	15	35	0,13	
RSN3-I	_	30	80	0,25	200
RSN4-I	_	50	150	0,34	320
RSN5-I	_	80	200	0,62	

Direct check valve opening pressure	bar	0,35		
Ambient temperature range	°C	-20 / +50		
Fluid temperature range	°C	-20 / +80		
Fluid viscosity range	cSt	10 ÷ 400		
Fluid contamination degree	According to ISO 4406:1999 class 20/18/15			
Recommended viscosity	cSt	25		

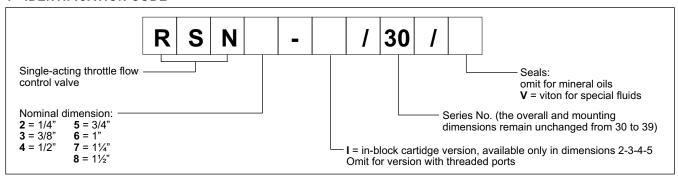
HYDRAULIC SYMBOL



31 210/110 ED 1/2




1 - IDENTIFICATION CODE



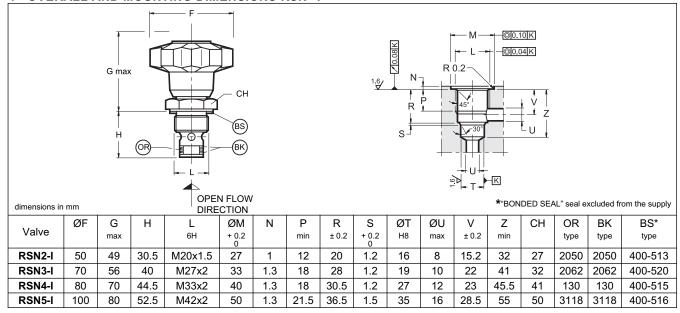
2 - HYDRAULIC FLUIDS

Use mineral oil-based hydraulic fluids HL or HM type, according to ISO 6743-4. For these fluids, use NBR seals. For fluids HFDR type (phosphate esters) use FPM seals (code V). For the use of other kinds of fluid such as HFA, HFB, HFC, please consult our technical department. Using fluids at temperatures higher than 80 °C causes a faster degradation of the fluid and of the seals characteristics. The fluid must be preserved in its physical and chemical characteristics.

3 - OVERALL AND MOUNTING DIMENSIONS RSN*



4 - OVERALL AND MOUNTING DIMENSIONS RSN*-I





DUPLOMATIC OLEODINAMICA S.p.A.

20015 PARABIAGO (MI) • Via M. Re Depaolini 24

Tel. +39 0331.895.111

Fax +39 0331.895.339

www.duplomatic.com • e-mail: sales.exp@duplomatic.com