

# Power Amplifiers For Directional and Flow Control Valves

These power amplifiers are used to drive the proportional electro-hydraulic directional and flow control valves.

## Model Number Designation

SK1091	-D24	-10
Series Number	Power Supply	Design Number
SK1091	<b>D24</b> : 24 V DC	10



## Applicable to Valve

Name of Valve	Model Numbers
Directional and Flow Control Valve	03 EDFHG- 04 06

## Specifications

Model No. Description	SK1091-D24-10	
Max. Output Current	1 A (10Ω Solenoid)	
Max. Input Voltage	-10 V DC for SOL a +10 V DC for SOL b	
Input Impedance	10 kΩ	
Max. Gain	1 A / ±5 V	
Dither	Variable	
Delay Time Adjustment Range	0.15-3 s	
Temperature Drift (Max.)	0.2 mA /°C	
Power Supply	24 V DC (21-28 V Included Ripple)	
Required Current	1.5 A or more	
Power Input (Max.)	25 W	
Ambient Temperature	0-50°C (32-122°F)	
Ambient Humidity	90%RH or less	
External Setting Resistance	2 kΩ	
Approx. Mass	1.0 kg (2.2 lbs.)	

### Instructions

## Power Supply for the Setting Adjuster

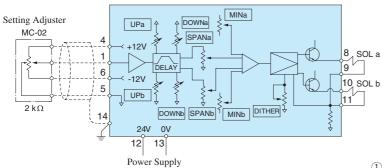
Power supply for the setting adjuster can be provided from this power amplifier, but for only one. However, please use the variable resistor or potentiometre of which impedance is  $2 k\Omega$  for the setting adjuster.

#### Power Switch

The power amplifier has no power supply switch. As soon as it is connected to a power supply, it comes to be alive. Provide a power switch externally.

## SK1091-D24-10

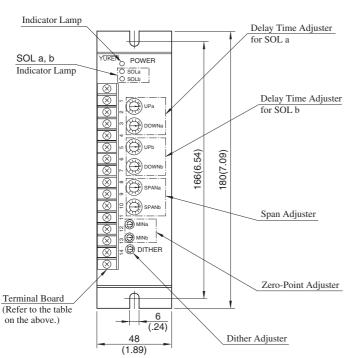
## [Example Diagram]



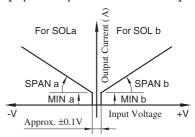
#### Detail of Terminal Board

Terminal Number	Name		
1	Input Signal	IN★	
2	Input Signal	COM	
3	Input Signal	IN★	
4	Power Supply for Setting Adjuster	+12V	
5	Power Supply for Setting Adjuster	COM	
6	Power Supply for Setting Adjuster	-12V	
7			
8	O	COI -	
9	Output to Valve Solenoid	SOL a	
10	0.4.4.1.01.01	COLI	
11	Output to Valve Solenoid	SOL b	
12	Power Supply	24 V	
13	Power Supply	0 V	
14	Frame Ground	FG	

★ Three (3) usages are available as shown ① to ③ of "Delay Function" at right hand side for Input signal terminal (IN).

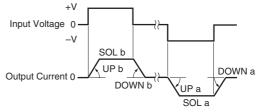


## [Input-Output Characteristics]

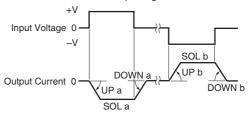


## [Delay Function]

① In case "1" and "2" Input signal terminals are used.



② In case "3" and "2" Input signal terminals are used.



③ In case "1", "2" and "3" Input signal terminals are used.

