CETOP-08R PRESSURE RELIEF VALVE

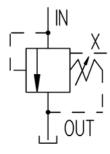


Characteristics

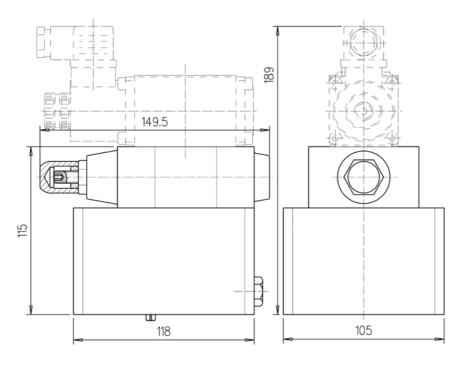
TYPE	MAX FLOW	MAX PRESSURE	WEIGHT
VM-08R	200 l/min.	350 bar	Kg. 6.5

Description

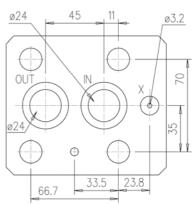
Two-stage pressure relief valve equipped with balanced poppet, designed to operate in hydraulic systems. The piloting pressure of the poppet, placed in the upper stage, is adjusted by a screw (clockwise the pressure increases). It can be supplied with venting solenoid valve.



Dimensions



Gaskets
N°2 OR-4112
N°1 OR-109
Fastening screws
N°4 VTCE M16x70



Installation rules

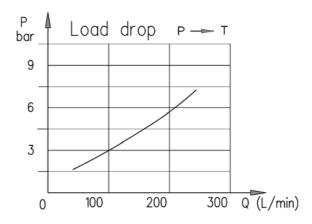
- The valves type VM can be mounted in any position.
- Fluid to be used: hydraulic oil in compliance with DIN 51524 rules, viscosity between 30 e 100 mm²/s (cSt) at 40°C
- Recommended filtration: 25µ
- Hydraulic fluid temperature: from -20° to +75°C

1/2 **C01b 01/10**

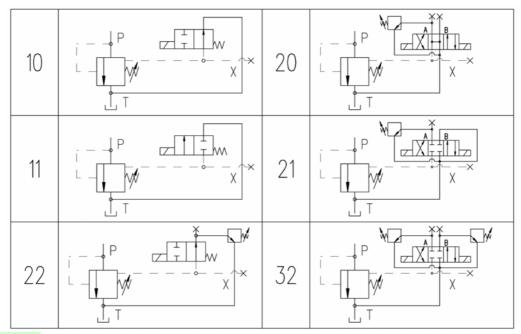
CETOP-08R PRESSURE RELIEF VALVE



Diagrams



Pilots table



Ordering code

