CETOP-03 SHUTTLE VALVE



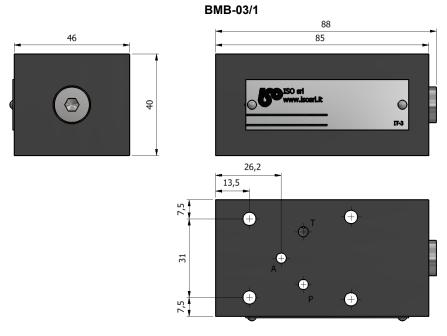
Description

Cetop-03 shuttle valve .

Symbol

TYPE	HYDRAULIC DIAGRAM	EXAMPLE
BMB-03/1	1 P T A A B A	X Y \$\int z_1 z_2
BMB-03/2	2 P T A P T B A	X Y F Z1 Z2

Dimensions

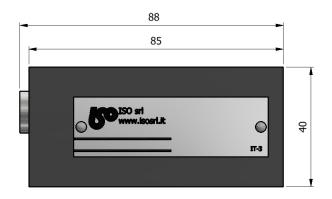


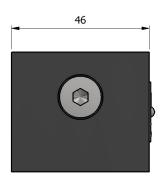
1/2 L08a 03/16

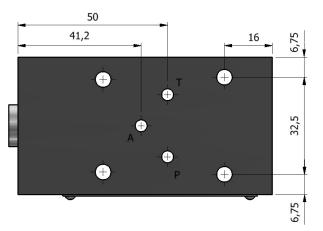
CETOP-03 SHUTTLE VALVE



BMB-03/2



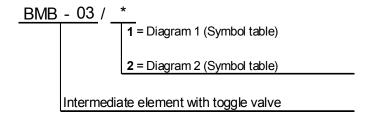




Installation rules

- The cetop-03 shuttle valve can be mounted in any position
- Fluid to be used: hydraulic oil in compliance with DIN 51524 rules, viscosity between 30 and 100 mm²/s (cSt) at 40°C
- Recommended filtration: 25µ
- Hydraulic fluid temperature: from -20° to +75°C

Ordering code



2/2 L08a 03/16